
# elite HD+



#### GREATER EXPERIENCE, GREATER CHOICE

Addition silicone for impression taking





#### A vast and versatile range, to satisfy all user requirements. At the practitioner's side, every day.

#### DEVELOPED IN ITALY, USED THE WORLD OVER

Elite HD+ was Zhermack's first addition silicone range.

For over 25 years, Elite HD+ has boasted a vast array of impression taking solutions, making it a particularly **versatile** range **able to satisfy all clinical demands**.

#### **DEDICATED TO THOSE WHO LIKE TO CHOOSE**

The range affords practitioners the chance to choose from a diverse array of solutions, in order to opt for that which best suits their clinical practice.

Elite HD+ features **a vast range of viscosities** to suit a number of clinical indications and personal preferences, **pack types** that are ideal for all mixing techniques and *normal* or *fast setting times*, to meet specific requirements.

## **THE FULL RANGE**Zhermack product choice guide

HIGH-TECH, HIGH-PERFORMANCE SOLUTIONS

extraPro

SOLUTIONS FOR SPECIFIC APPLICATIONS

specialPro

VERSATILE SOLUTIONS

multiPro

Elite HD+

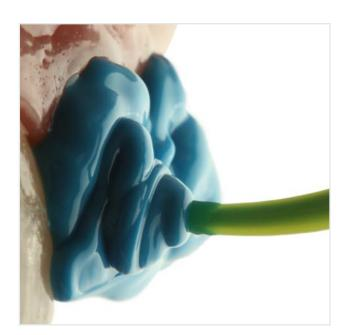
ESSENTIAL SOLUTIONS

easyPro

# Versatile

One product, many different solutions.



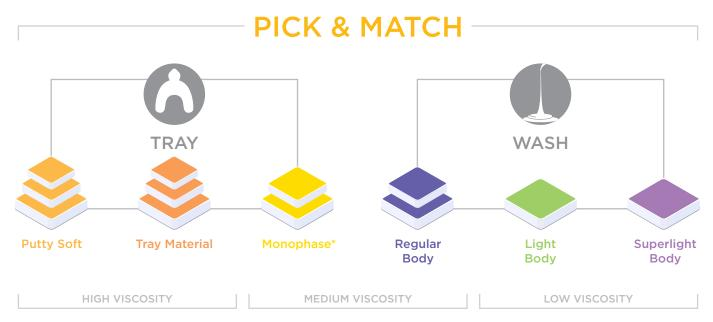


#### **BROAD RANGE OF VISCOSITIES**

Elite HD+ affords **a complete range of viscosities** to choose from: three viscosities for impression trays - Putty Soft, Tray Material and Monophase\* - and as many washes - Regular Body, Light Body, Super Light Body - allowing practitioners to obtain the most accurate and precise impression possible.

#### BE GUIDED BY EXPERIENCE, CHOOSE THE BEST SOLUTION FOR YOU!

It is possible to choose the right combination of materials with different viscosities, depending on the technique to be used\*\*.



<sup>\*</sup>Monophase: can also be used with the monophase technique, as it can be positioned both on an impression tray and directly on the patient's teeth.

<sup>\*\*</sup> For guidance on techniques and combinations, see page 9.





#### MANUAL, SEMI-AUTOMATIC AND AUTOMATIC MIXING

The Elite HD+ range includes pack types suited to all mixing techniques.

Impression tray materials for manual mixing (Putty Soft), for semi-automatic mixing using a 1:1 dispenser (Tray Material and Monophase) and for automatic mixing with a 5:1 mixer (Maxi Putty Soft, Maxi Tray Material, Maxi Monophase).

Wash materials for manual mixing (Light and Regular Body in tubes) and for semi-automatic mixing with a 1:1 dispenser (Regular, Light and Super Light Body).

#### NORMAL OR FAST SETTING TIMES

The Elite HD+ range allows practitioners to choose between normal and fast set materials to suit their clinical needs or personal preferences.



# Simply

The characteristics required for an accurate impression, in a single product<sup>[1,2]</sup>.



#### **HYDROCOMPATIBILITY**

**Hydrocompatibility** is another essential characteristic for an impression material, as it makes a decisive contribution to the accurate reproduction of detail.

Hydrocompatible materials flow readily over the surface of the teeth and along preparation margins, making it possible to capture the details required for an accurate impression.

#### HYDROCOMPATIBILITY AND THIXOTROPY: WHAT A COMBINATION!

**Elite HD+ washes** are **hydrocompatible** and yet **thixotropic**, making them easy for dentists to use. They flow over the surfaces they are positioned on and do not run once they have been positioned in the patient's mouth.



#### When we talk about hydrophilia

Not all impression materials behave in the same way in terms of hydrophilia.

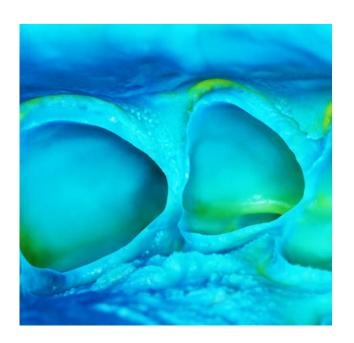
Studies published in clinical literature have shown that the high hydrophilia of certain materials can result in the absorption of water and affect dimensional accuracy<sup>[3]</sup>.

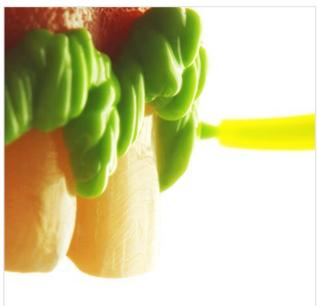
On the other hand, the hydrophobic nature of silicones does not result in this behaviour that is potentially detrimental to the accuracy of the entire prosthetic process. At the same time, the addition of surfactants to the formula also allows them to flow readily in wet environments.

# More than hydrophilia. Affinity with water, according to Zhermack.

This is why Zhermack talks about **hydrocompatibility** to differentiate its silicones that, with their limited contact angle, afford excellent performance in wet environments by maintaining dimensional stability.







#### **TEAR RESISTANCE**

The information regarding the preparation margin is that which is most important for the work carried out by dental technicians and it must be maintained until the impression is cast, in order to obtain an accurate model.

Elite HD+ resists the movements required to remove the impression from the patient's mouth, [3], thus helping to obtain an accurate result, even in the presence of undercuts.

#### **ELASTIC RECOVERY**

With an **elastic recovery of at least 99%**, Elite HD+ is able to return to its original form following the deformation that takes place when the impression is removed from the patient's mouth.

#### SAFE FOR USE EVEN ON INTOLERANT PATIENTS

All Zhermack addition silicones **are gluten- and lactose-free**, which guarantees peace of mind and safety even when used on intolerant patients.

This allows the dentist to perform impression procedures with peace of mind and in absolute safety.

# Colour contrast

High contrast, better visual comfort

#### WHEN COLOUR RHYMES WITH CERTAINTY

The high-contrast colour combinations are the most effective solutions for a better user experience.

#### **BETTER VISUAL COMFORT**

The colours of the tray materials and the washes of the Elite HD+ range were chosen to create a colour contrast for improved impression interpretation and therefore afford practitioners better visual comfort.

Advice on techniques and combinations

#### **BE INSPIRED**

Practitioners can chose from different combinations of materials with different viscosities. The guidance provided below is mere advice, clinicians are free to choose the combination they believe to be most appropriate, according to the clinical setting or their personal preferences.

PRODUCT	RECOMMENDED TECHNIQUE	RECOMMENDED COMBINATION
Elite HD+ Putty Soft	Double step impression	Elite HD+ Light Body Elite HD+ Super Light Body
Elite HD+ Maxi Putty Soft	Simultaneous impression	Elite HD+ Regular Body Elite HD+ Light Body
Elite HD+ Tray Material	Double step impression	Elite HD+ Light Body Elite HD+ Super Light Body
Elite HD+ Maxi Tray Material	Simultaneous impression	Elite HD+ Regular Body Elite HD+ Light Body
Elite HD+ Monophase Elite HD+ Maxi Monophase	Monophase	

### technical data




ELITE UD.	Dallinama Cantana	Type of setting		Hardness Shore A	
ELITE HD+	Delivery System	Delivery System  NORMAL SET			
Putty Soft	Manual mixing or				
Putty Soft Maxi	5:1 automatic mixing	•	•	$60 \pm 2$	
Tray Material	1:1 dispenser		•	60 ± 2	
Tray Material Maxi	5:1 automatic mixing		•	60 ± 2	
Monophase	1:1 dispenser	•		54 ± 2	
Maxi Monophase	5:1 automatic mixing	•		54 ± 2	
Regular Body	1:1 dispenser or tube	•		45 ± 2	
Light Body	1:1 dispenser or tube	•		45 ± 2	
Light Body	1:1 dispenser		•	45 ± 2	
Super Light Body	1:1 dispenser		•	45 ± 2	

Putty Soft	NORMAL SET		
Monophase	Working time*	Time in mouth**	
Regular Body	2 min	3 min 30 sec	
Light Body	Tota	I setting time 5 minutes 30 seconds	
Putty Soft	FAST SET		
-	FAST SET  Working time*	Time in mouth**	
Tray Material		Time in mouth**  2 min 30 sec	
	Working time*  1 min 30 sec		

<sup>\*</sup>These times should be considered as from the start of mixing, at 23°C / 73°F \*\* The time in mouth is intended as at 35°C / 95°F

#### FOCUS

# Find out more about Zhermack impression products



The disinfection of the impression is an essential step in order to limit the risk of cross-contamination between the dental practice and the dental laboratory.

All Zhermack silicones can be disinfected using products containing quaternary ammonium salts, mixtures of alcohol and surface tension reducers, such as **Zeta 7 Spray** and **Zeta 7 Solution** from Zhermack's Zeta Hygiene line, whilst maintaining their dimensional stability and surface detail reproduction even after disinfection<sup>[4,5]</sup>.







#### Zeta 7 Spray

Ready-to-use disinfectant spray with a broad spectrum of action for rapid impression disinfection.

#### **Zeta 7 Solution**

Concentrated disinfectant with a broad spectrum of action for impression disinfection



Elite HD+ 5:1 cartridges can be used with **Sympress**, the automatic mixer designed for quick and easy impression material mixing.

Automatic mixing makes it possible to obtain constant mixing with a quality that is usually superior to manual mixing.

For more information please visit our website: www.zhermack.com

#### Codes



#### multiPro

#### **ELITE HD+ PUTTY SOFT - HIGH VISCOSITY ADDITION SILICONE**

Code	Setting time	Pack type
C203000	Normal Set	2 v 250 ml tube (Pasa + Catalyst) + 2 massiving spagns
C203010	Fast Set	2 x 250 ml tubs (Base + Catalyst) + 2 measuring spoons
C203002	Normal Set	2 v 450 mal tube (Page ) Catalyat) 1 2 mages wing appears
C203012	Fast Set	2 x 450 ml tubs (Base + Catalyst) + 2 measuring spoons
C203100	Normal Set	Intro Kit: 2 x 250 ml tubs (Base + Catalyst) Putty Soft Normal + 1 x 50 ml cartridge (Base + Catalyst) Light Normal + 1 x 50 ml cartridge (Base + Catalyst) Regular Normal + 12 yellow mixing tips + 6 yellow oral tips + 1 D2 1:1 Dispenser + 2 measuring spoons

#### **ELITE HD+ MAXI PUTTY SOFT - HIGH VISCOSITY ADDITION SILICONE**

Code	Setting time	Pack type
C202340	Normal Set	2 x 380 ml cartridges (Base + Catalyst) + 15 dynamic-static mixing tips + 2 tip lockers
C202360	Fast Set	
C202350	Normal Set	6 x 380 ml cartridges (Base + Catalyst) + 2 tip lockers
C202370	Fast Set	

#### **ELITE HD+ TRAY MATERIAL - HIGH VISCOSITY ADDITION SILICONE**

Code	Setting time	Pack type
C202032	Fast Set	2 x 50 ml cartridges (Base + Catalyst) + 6 green mixing tips

#### **ELITE HD+ MAXI TRAY MATERIAL - HIGH VISCOSITY ADDITION SILICONE**

Code	Setting time	Pack type
C202320	Fast Set	2 x 380 ml cartridges (Base + Catalyst) + 15 dynamic-static mixing tips + 2 tip lockers
C202330	Fast Set	6 x 380 ml cartridges (Base + Catalyst) + 2 tip lockers

#### **ELITE HD+ MONOPHASE - MEDIUM VISCOSITY ADDITION SILICONE**

Code	Setting time	Pack type
C202020	Normal Set	2 x 50 ml cartridges (Base + Catalyst) + 12 yellow mixing tips

#### **ELITE HD+ MAXI MONOPHASE - MEDIUM VISCOSITY ADDITION SILICONE**

Code	Setting time	Pack type
C202300	Normal Set	2 x 380 ml cartridges (Base + Catalyst) + 15 dynamic-static mixing tips + 2 tip lockers
C202310	Normal Set	6 x 380 ml cartridges (Base + Catalyst) + 2 tip lockers

#### **ELITE HD+ REGULAR BODY - MEDIUM VISCOSITY ADDITION SILICONE**

Code	Setting time	Pack type
C203020	Normal Set	2 x 50 ml cartridges (Base + Catalyst) + 12 yellow mixing tips
C203025	Normal Set	2 x 90 ml tubes (Base + Catalyst)
C203100	Normal Set	Intro Kit: 2 x 250 ml tubs (Base + Catalyst) Putty Soft Normal + 1 x 50 ml cartridge (Base + Catalyst) Light Normal + 1 x 50 ml cartridge (Base + Catalyst) Regular Normal + 12 yellow mixing tips + 6 yellow oral tips + 1 D2 1:1 Dispenser + 2 measuring spoons

#### **ELITE HD+ LIGHT BODY - LOW VISCOSITY ADDITION SILICONE**

Code	Setting time	Pack type
C203030	Normal Set	2 x 50 ml cartridges (Base + Catalyst) + 12 yellow mixing tips
C203035	Normal Set	2 x 90 ml tubes (Base + Catalyst)
C203100	Normal Set	Intro Kit: 2 x 250 ml tubs (Base + Catalyst) Putty Soft Normal + 1 x 50 ml cartridge (Base + Catalyst) Light Normal + 1 x 50 ml cartridge (Base + Catalyst) Regular Normal + 12 yellow mixing tips + 6 yellow oral tips + 1 D2 1:1 Dispenser + 2 measuring spoons

#### **ELITE HD+ LIGHT BODY - LOW VISCOSITY ADDITION SILICONE**

Code	Setting time	Pack type
C203040	Fast Set	2 x 50 ml cartridges (Base + Catalyst) + 12 yellow mixing tips

#### **ELITE HD+ SUPER LIGHT BODY - LOW VISCOSITY ADDITION SILICONE**

Code	Setting time	Pack type
C203050	Fast Set	2 x 50 ml cartridges (Base + Catalyst) + 12 yellow mixing tips



#### Equipment

Code	Model
6000-0000	Sympress – 230 V
6000-1000	Sympress – 120 V
6000-2000	Sympress 230 V UK plug
6000-3000	Sympress 100 V

For the full list of Sympress accessories visit www.zhermack.com

#### Accessories





















#### **Bibliography**

[1] Lee H, Ercoli C, Funkenbusch PD, Feng C. Effect of subgingival depth of implant placement on the dimensional accuracy of the implant impression: an in vitro study. J Prosthet Dent. 2008;99(2):107-113. doi:10.1016/S0022-3913(08)60026-8

[2] Türk AG, Ulusoy M, Mert YÜCE, Hakan AKIN. Effect of different impression materials on the marginal fit of frameworks: An in-vitro study. Cumhuriyet Dental Journal, 2016, 19.2: 145-153.

[3] [Gonşalves F S, Popoff D A V, Castro C D L, Silva G C, Moreira A, Magalhães C S, Moreira A N. Dimensional stability of elastomeric impression materials: a critical review of the literature. The European journal of prosthodontics and restorative dentistry. 2011; 19:1-4. doi:10.1922/EJPRD\_998Silva04

[4] Sinobad T, Obradović-Đuričić K, Nikolić Z, Dodić S, Lazić V, Sinobad V, Jesenko-Rokvić A. The effect of disinfectants on dimensional stability of addition and condensation silicone impressions. Vojnosanitetski pregled, 2014, 71.3: 251-258.

[5] Amin WM, Al-Ali MH, Al Tarawneh SK, Taha ST, Saleh MW, Ereifij N. The effects of disinfectants on dimensional accuracy and surface quality of impression materials and gypsum casts. J Clin Med Res. 2009;1(2):81-89. doi:10.4021/jocmr2009.04.1235



# Application photograph courtesy of: Dr M. Villaroel

# Fulfilling your needs

